CDP SUPPLIER ENGAGEMENT RATING REPORT 2022



Vina Concha y Toro S A

Region South America

Country/Area Chile

Questionnaire Food, beverage & tobacco

Activity Group Food & beverage processing

CDP evaluates organizations engagement with their suppliers on climate change. Purchasing organizations have the potential to incentivize significant environmental changes through engagement with their suppliers. By evaluating supplier engagement and recognizing best practice, CDP aims to accelerate global action on supply chain emissions. This document presents your supplier engagement rating and helps you benchmark against your peers.

Your SER

Average performance







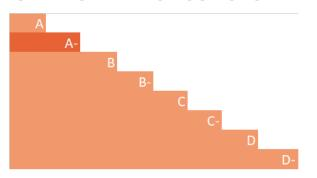


Food & beverage processing

South America

Global Average

UNDERSTANDING YOUR SCORE REPORT



Vina Concha y Toro S A received an A- which is in the Leadership band. This is higher than the South America regional average of C-, and higher than the Food & beverage processing sector average of C.

Leadership (A/A-): Implementing current best practices **Management (B/B-):** Taking coordinated action on supplier engagement issues

Awareness (C/C-): Knowledge of impacts on, and of, supplier

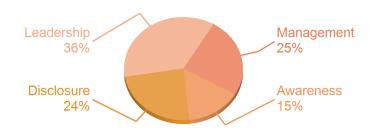
engagement issues

Disclosure (D/D-): Transparent about supplier engagement issues

ACTIVITY GROUP PERFORMANCE

Food & beverage processing

Your company is amongst 36% of companies that reached Leadership level in your Activity Group.



A sample of A-list companies from your Activity Group:

A.G. Barr Plc

Anheuser Busch InBev

Arca Continental, SAB de CV

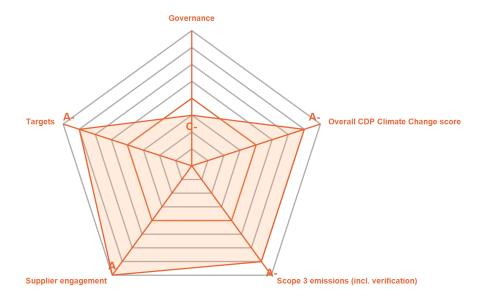
Asahi Group Holdings, Ltd.

Barry Callebaut AG

CDP SUPPLIER ENGAGEMENT RATING REPORT 2022

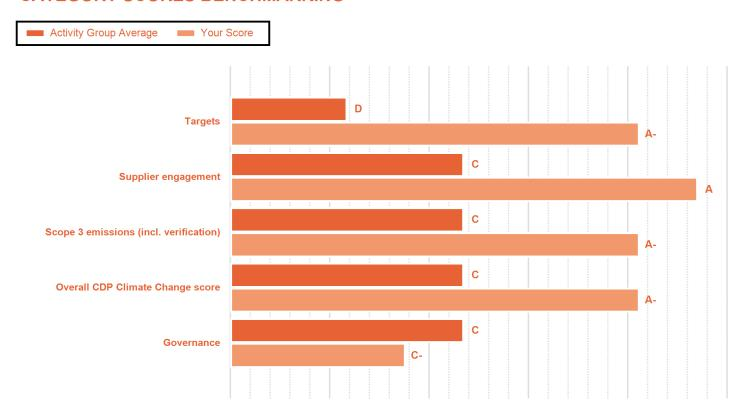


CATEGORY SCORES



Please download the 'CDP Supplier Engagement Rating Introduction' for more information on the category ratings.

CATEGORY SCORES BENCHMARKING



Each category rating in the bar chart represents the progression within each rating level. Rating categories are groupings of questions and are subgroups of the 2022 questionnaire. Weightings are applied to ratings to reflect the relative importance of each category to progress supplier engagement on climate change. To find out more about category weightings, please download the 'CDP Supplier Engagement Rating Methodology'